

Smart Toilet with inner tank



Foot Sensor



LED Display



Automatic Seat Cover




Features

It includes Auto flush, Auto open/close cover and Foot sensor flush features that can effectively avoid cross-infection. For the Side button; Seat heating, Air drying and Night light show us more humanization for easy and safe use.

This model also has a tank-less design, saving more space and flushing stronger to save more water via a pulse flush device.

The design of this model takes importance to safety for users. Flame material, temperature control chip and electric leakage protecting device ensure you're using without any worries.







- Bidet Washing
- Rear Washing
- Defecation Assist
- Feet Sensor Flushing
- Strong-Soft Massage
- Moving Massage
- Adjustable Water Temperature
- Adjustable Drying Temperature
- Adjustable Seat Temperature

- Self-Cleaning Nozzle
- Adjustable Nozzle Position
- Power Outage Flushing
- Soft Night Light
- Electrical Leakage Protection
- LED Display
- Remote Control
- Automatic seat cover
- Inner tank



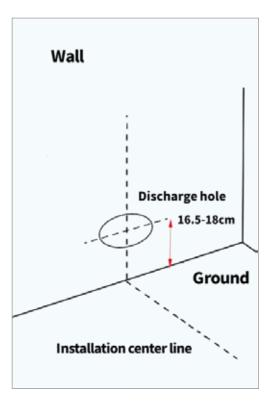
Technical Specification

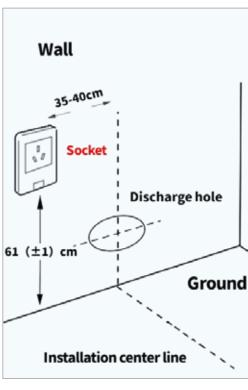
Voltage:	220V
Maximum Power:	1600W
50~60 Hz	
Water Inlet:	0.06~0.75 Mpa
ABS Material	
Ceramic bowl & ABS smart cover	
EN Standard Electric Plug	
Capacity:	4.2L
Water consumption:	10.8-4.0L per flushing
Low water pressure requirement	
Backflow & leakage protection device.	

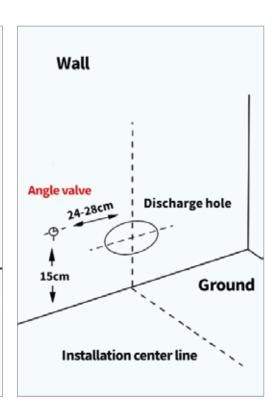




Installation Diagram







Stuck? Confused?

Contact our Technical Support team on:

T: +44 (0)2921 252 473 E: support@ener-j.co.uk

Lines are open Mon - Fri (8am to 4pm)