

WIRELESS SECURITY CCTV SYSTEM



SKU: IPC1030

EAN: 5060774550885

Wireless NVR

PoE technology

Plug and play, free of charge power cord

H.265X

H.265X technology

Storage halved broadband halved



HD Night Vision

Night vision distance up to 30 meters



HD FULL 5MP

HD quality, fidelity



Remote Access

AP mobile phone remote monitoring



Motion detection alarm

Detect motion and send instant email alerts



Plug and play

Suitable for multiple networks



lp66 waterproof

Suitable for indoor and outdoor use

Wireless Security Camera

Wireless means wireless Internet connection, but also need to plug in power supply.

Wireless transmission range up to 1000ft (without obstacles).




Widely Used

Perfect for villa, home, office, shop, hotel, warehouse, school, business or elsewhere. Featuring **3.6mm LEDs** with **IR-CUT function**, **110° viewing angle**, **65ft Night Vision** range. It can clearly monitor everything even at night.



Easy to install

No need to run cables all over your house to connect the NVR and cameras. Simply mount the cameras, plug in the adapters and go. Connection between the NVR and cameras is through your internet. Then the Video will Show Up. It releases you from messy cablings.



| Easy Remote Access

You can remote access the security cameras on your Smartphone, support iOS, Android, tablet, iPad, and Windows system IE.







ENERJSMART

To download, Scan the QR code below




Android



iO

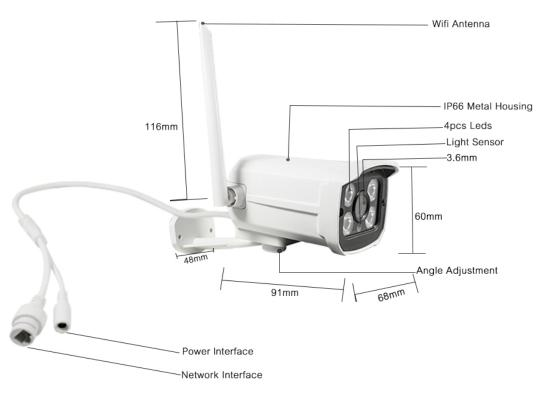




| Specifications

This All-in-One 8 Channel NVR and $4 \times 1080P$ (1920 X 1080) wireless IP66 waterproof Camera. Cameras and NVR connect and Set Up in Just Minutes. No Exposed Lines Anymore Between Camera with NVR box, Easy and Convenient.

(Note: All the cameras and NVR box need connect power supply).

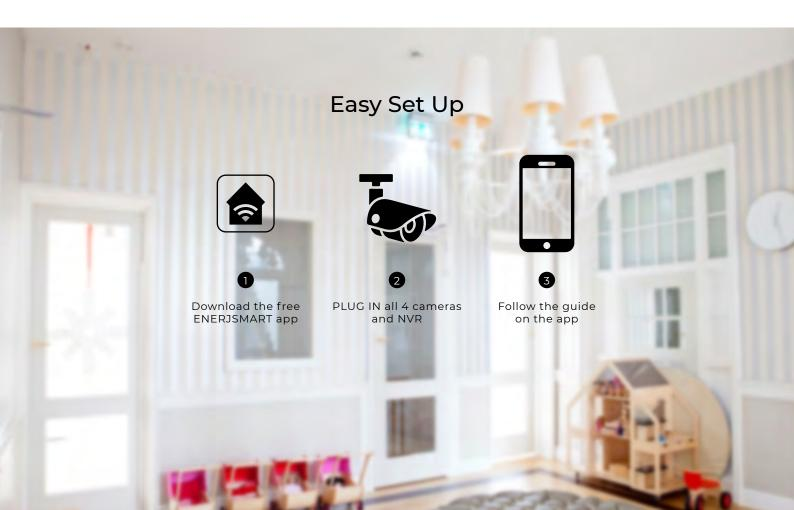




Wi-Fi Camera Paramet	ers	
Image Sensor	1/2.9" 2M Pixel CMOS	
Illumination	0.1 Lux@F1.2(Color mode), 0.05 Lux@F1.2 (Black & white mode), 0Lux (Infrared light)	
Signal to Noise Ratio	≥39dB	
Shutter	1/5 - 1/20,000s, support slow shutter	
Day&Night Mode	Automatic ICR filter color to black, fixed black and white, fixed color, external control	
Gain Control	Automatic / Manual	
White Balance	Automatic, indoor, outdoor, sodium lamp mode, manual	
Wide Dynamic	Support digital wide dynamic	
Digital Noise reduction	Support DNR, 3DNR	
Video Compression	H.265 Main profile/H.264 Main profile/M-JPEG	
Audio	Audio compression: G711, PCM 1, Input: linear, impedance 1K Ω , 1 output, linear, impedance 600	
Resolution	1920x1080@20fps	
Video Resolution	Main Stream: 1920x1080, 1280×720, 720×576, 640×480	
	Secondary Stream: 640×480, 480×360, 352x288, 176x144	
Output Code Rate	Fixed bit stream (CBR) or variable bit rate (VBR), bit stream can be set range: 32K ~ 10M	
Motion Detection	Support, 4 motion detection areas	
Privacy Zone	Support, 4 privacy areas	
Network Protocol	TCP/IP, HTTP, NTP, IGMP, DHCP, UDP, SMTP, RTP, RTSP, ARP, DNS	
Wireless Band	2.4GHz	
Wireless Distance	The barrier-free transmission distance is more than 200 meters, and the wall is more than 50 meters. The actual transmission distance depends on the environment	
Power Supply	12V DC@0.12A	
Temperature	-30°C ~50°C	
Humidity	0%-90% RH(No condensation)	

Wireless NVR Parameters		
System	Main Processor	Industrial grade embedded microcontroller
	Operating System	Embedded linux operating system
Video Parameters	Image Decoding standard	H.265 main profile lever 4.2
	Video Output	1080P@60fps
	Video Access	4*1080P/4*960P/4*960P
Audio Parameters	Decoding Standard	G.711
	Voice Intercom	No
Recording & Playback	Recording Method	Manual recording, motion detection recording, timing recording, alarm recording
	Video Playback	8-CH 960P or 8-CH 1080P synchronous playback, playback speed adjustable 1/4, 1/2, 2X, 4X
Storage and Backup	Space	Video: 1080P 20G / day;
	Backup Method	Support hard disk storage and U disk backup

Wireless NVR Parame	ters	
Internet	Network Protocol	TCP/IP, HTTP, DHCP, UDP, RTP, RTSP, FTP, NTP, P2P
	Phone	Support iPhone, android mobile phone monitoring
	Browser	Support browser IE
Wireless	Wireless Module	Built-in professional management and control wireless receiving module
	Antenna	Two 5dB antennas
	Distance	Unobstructed acceptance distance of 300 meters
Interface	Video Input	4 channel 1080P network input
	Video Output	1 VGA output, 1 HDMI output
	Audio Input	No
	Audio Output	1 way
	Alarm Input	No
	Alarm Output	No
	Network Interface	RJ45 10M / 100Mbps adaptive Ethernet interface
	USB	2 USB 2.0 ports
	Hard Disk	Internally support 1 SATA hard disk (maximum support 6T)
Other	Power Supply	DC +12V /3A
	Power	3W(Without hard drive)
	Temperature	-10°C - + 55°C
	Humidity	10%-90%



Package content

- 1 x 8CH H.265 Wireless Network Digital Video Recorder (Wireless NVR).
- 4 x 2MP WIFI IP Cameras.
- 4 x Power Supply (12V-1000mA) Power adapter for Security Cameras.
- 1 x Power Supply (12V-2000mA) for NVR.
- 1 x Mouse / User Manual / Feet.

Thank you for choosing ENER-J!

Customer satisfaction is our TOP priority, please let us know how you felt about your experience. Happy? We are so happy that you are pleased with our product. Feel free to express your newfound joy! Share your experience by writing a review.

Not Happy? If you are not fully satisfied with the item you received, have any problems like damages, or questions, please contact us. We typically respond within 24-48 hours.

Caution

Products should be installed as per the instructions mentioned in this manual and also as per current electrical codes National Electric Code (NEC). To avoid the risk of fire, electrical shock or injury, it is advisable that the installation is done by a trained Electrician. Also it is important that mains power supply is switched off before the product is installed or repaired. It is advisable to keep the manual for future reference.

Please Note

Wi-Fi frequency is 2.4GHz and not 5GHz (5GHz not supported). You can do this by contacting your broadband service provider and requesting to either switch to 2.4GHz entirely or split it between 2.4GHz and 5GHz.

If despite following the process as instructed above, you still fail to add the device, then possibly there is a firewall on your Wi-Fi router blocking this device to be connected to your Wi-Fi Router. In such a case you would need to disable the firewall, add this device following above process and once the device is added, enable the firewalls back again.

Stuck? Confused?

Contact our Technical Support team on:

T: +44 (0)2921 252 473 | E: support@ener-j.co.uk

Lines are open Mon - Fri (8am to 4pm)